Does vincristine chemotherapy decrease ankle dorsiflexion range of motion and lower extremity function in adults with Acute Lymphoblastic Leukemia?

Presenters: Jennifer Bermingham (PT) & Kei Nishikawa (PT)

Contact: Jennifer.Bermingham@vch.ca / Kei.Nishikawa@vch.ca



Team: Alyson Parker (RN)

Marie Scott (RN)

Stephanie Woo BSc (Pharm)

Mentor: Dr. Raewyn Broady









Research Questions/Methods

AIMS: To determine the effect of vincristine on DF-ROM and lower extremity function in adults with Acute Lymphoblastic Leukemia (ALL) treated with vincristine chemotherapy.

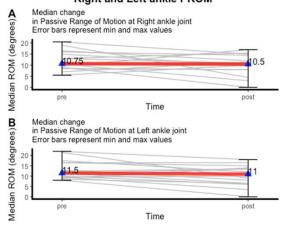
METHODS: Ankle dorsiflexion ROM was measured using a goniometer and Lower Extremity Functional Scale (LEFS) questionnaire was completed by participants pre & post chemotherapy.

RESULTS: AROM/PROM

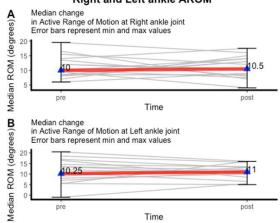
- 18 patients with ALL, age 18+
- 1 withdrew
- Female sex 33.3%
- Median age 42.5 years
- Pediatric ALL protocol 33.3%
- Adult ALL protocol 66.7%

Passive and Active ROM:
 No statistically significant change after vincristine.

Right and Left ankle PROM

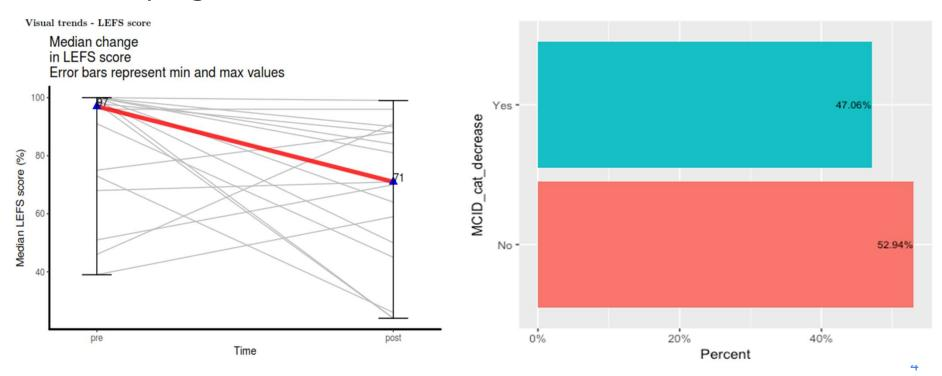


Right and Left ankle AROM



Results: LEFS Questionnaire

- LEFS reduced by 26% from baseline after vincristine.
 No statistical significance.
- 8/17 participants (47%) indicated a decrease in function which is clinically significant.



Discussion & Limitations:

- Within our study there was no statistically significant change in ankle DF-ROM following vincristine.
- We found a clinically significant decrease in lower extremity function (47%) reported by our participants after chemotherapy.

Conclusions & Future Recommendations:

- Our study confirmed a clinically significant decline in LEFS score in adult ALL patients who received vincristine.
- Larger multi-centre studies are required to strengthen results.
- PT and OT services could be valuable in this group of patients undergoing chemotherapy and should be further studied.